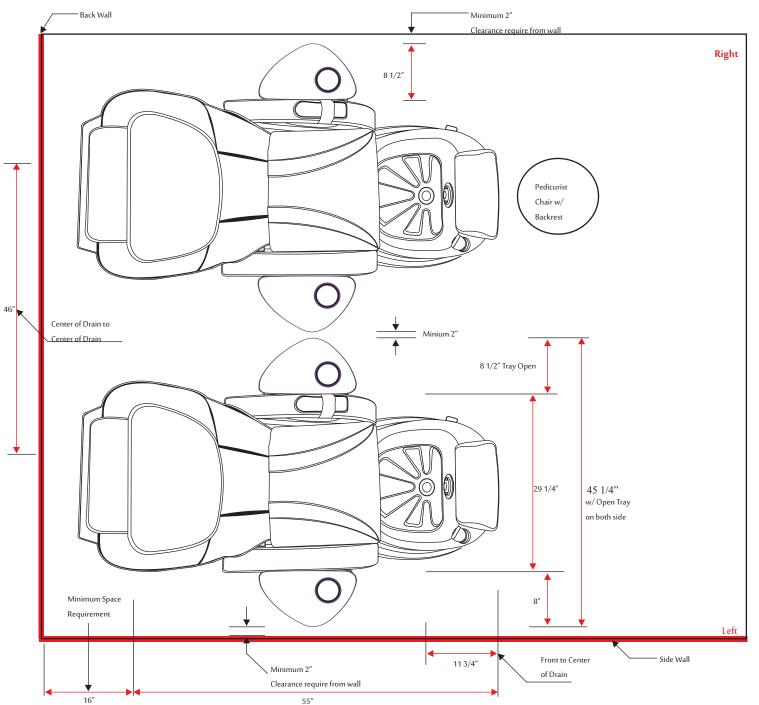
Rough - In Installation Drawing #1



## **CAUTION - IMPORTANT**

THIS DRAWING IS **NOT** COMPLETE UNLESS ACCOMPANIED BY PAGE 2 OF 2 ENTITLED: "INSTALLATION AND ROUGH IN INFORMATION".

PLEASE REVIEW ALL INFORMATION CAREFULLY.

## **VERY IMPORTANT**

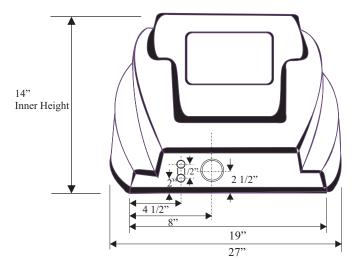
DEPENDING ON USE OF MANICURE TRAYS AND/OR CARTS, THE DISTANCE BETWEEN PEDICURE CHAIRS CAN VARY. THIS MUST BE DISCUSSED PRIOR TO INSTALLATION IN ORDER TO ENSURE ADEQUATE WORKING SPACE.

# **ELECTRICAL REQUIREMENTS:**

ONE DEDICATED GFGI PROTECTED WALL OUTLET (15 Amp.) MUST BE USED PER EACH UNIT.

# INSTALLATION DRAWING #2

Plumbing Rough - In (Back Wall Application)



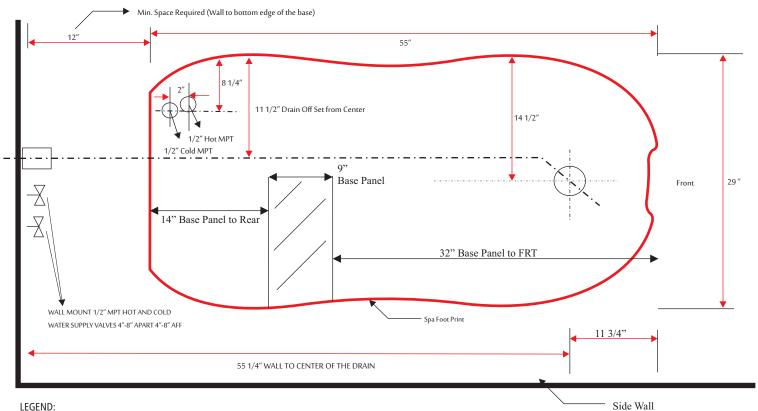
# **CAUTION - IMPORTANT**

THIS DRAWING IS **NOT** COMPLETE UNLESS ACCOMPANIED BY PAGE 1 OF 2 ENTITLED: "INSTALLATION AND ROUGH IN INFORMATION".

PLEASE REVIEW ALL INFORMATION CAREFULLY.

# **VERY IMPORTANT**

DEPENDING ON USE OF MANICURE TRAYS AND/OR CARTS, THE DISTANCE BETWEEN PEDICURE CHAIRS CAN VARY. THIS MUST BE DISCUSSED PRIOR TO INSTALLATION IN ORDER TO ENSURE ADEQUATE WORKING SPACE.



Manufactured by:	Date:
J&A USA Inc.	Nov/13
Model & Dimension:	Prepared by:
Pacific AX	J&A USA Inc.

ALL DIMENSIONS ARE IN INCHES