

Top Color -

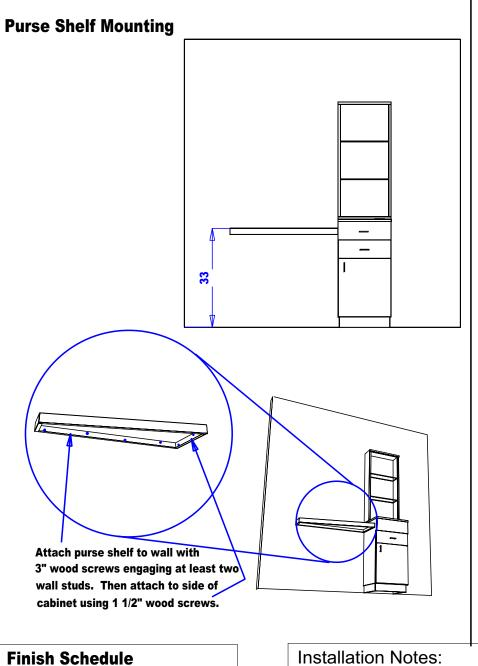
Toe Color -Black

Pulls -Chrome Wire Pulls Interior -White Melamine

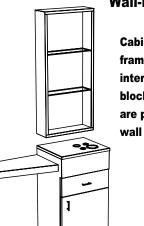
Other (Specify) -

- 2. Items must be broken into managable sections For Shipping. Mark For Ease Of Reassembly.
- 3. Install Shipping Cleats Wherever Possible To **Prevent Shipping Damage.**
- 4. Purchased items Must Be Trial Fit Before Shipping.





## **Retail Mounting**

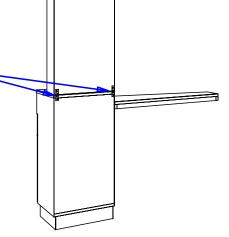


## **Wall-Mounted**

Cabinets should be attached to wood framed walls by screwing through the interior back panel into wall studs or blocking. Fasters for wood framed walls are provided. The fasteners for other wall types are not provided.

## **Cabinet-Mounted**

Place retail display on top of the base cabinet & join together on the back with the 3" mending plates and the 5/8" screws provided.



Face Color -

Top Color -

Toe Color -

Pulls -

Interior -

Other (Specify) -

- 1. All hardware needed for assembly is included.
- 2. Large items are preassembled at the factory to ensure proper alignment. Items are then disassembled into managable sections for shipping purposes and ease of reassembly.
- 3. Shipping cleats need to be removed before installation. These cleats are installed to prevent damage.

